

FACTBOOK



# A WORLD IN ITS OWN

Break free from the mundane and embrace a realm where luxury, convenience, and connectivity intertwines seamlessly. Our community embodies the essence of "A World in Its Own," providing a haven where you can escape the chaos of urban living and immerse yourself in an unparalleled lifestyle of opulence and sophistication


# PROJECT HIGHLIGHTS

3 INTER-LINKED TOWERS (G+46, G+34, G+34)

LINK TOWERS (G+17, G+26)







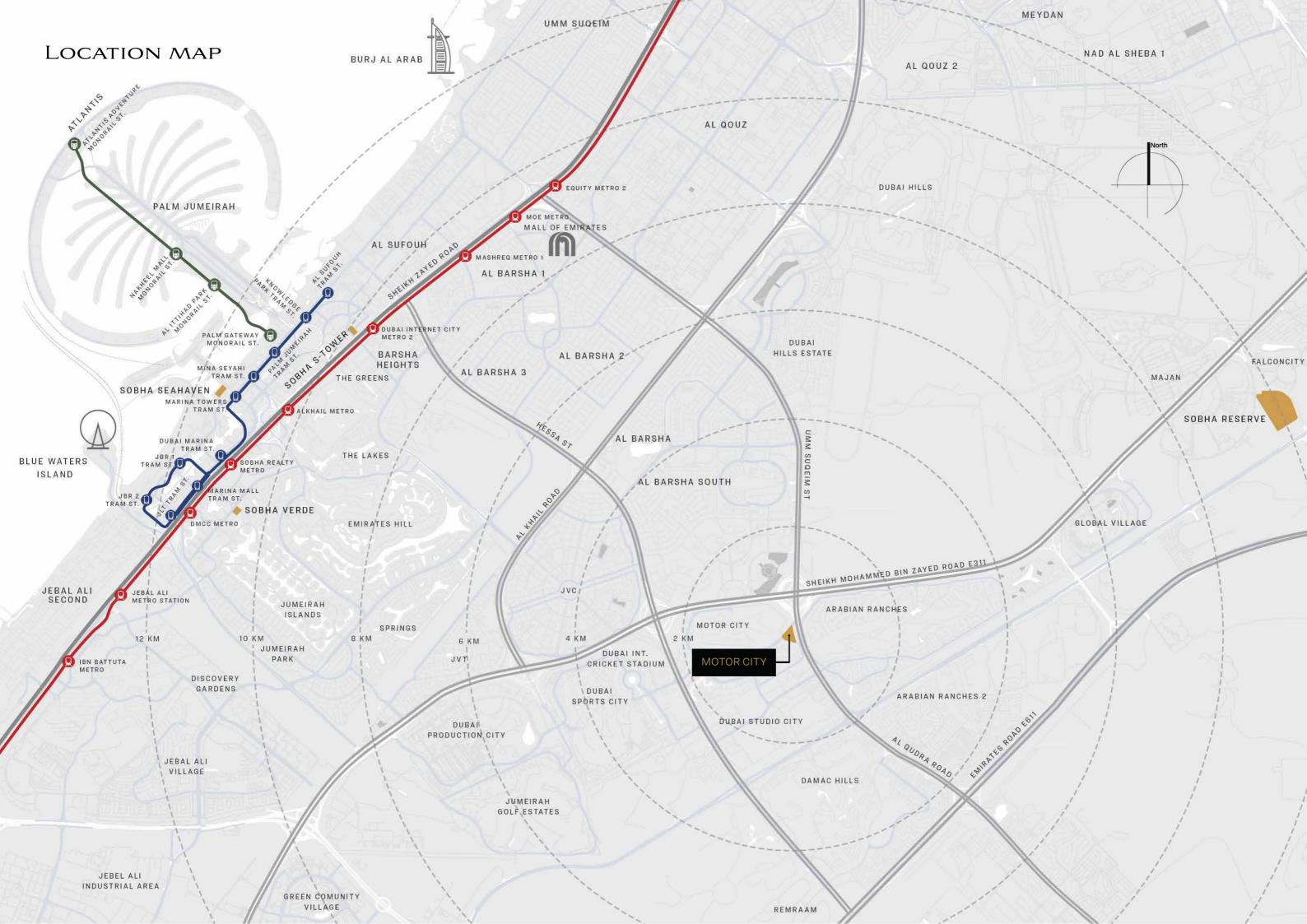
PROJECT HIGHLIGHTS

CONFIGURATION
1, 1.5 and 2 bedroom homes

TOTAL UNITS IN THE PROJECT

**2900** Apartments

1 BHK – 1850 units 1.5 BHK – 750 units 2 BHK – 300 units






# AMENITIES

# INDULGE IN A LIFESTYLE THAT TRANSCENDS THE ORDINARY

Sobha Orbis enjoys themed courtyards with beautiful spaces and amenities. Numerous landscaped amenities are planned in each tower. Each courtyard has a dedicated theme that reflects in amenities planned.



# CLUBHOUSE AMENITIES

Badminton

Volleyball court

Pétanque / Boulee fields

Community gym

Kid's play area

Billiards

Squash court

Padel Tennis court

Basketball court

MPH Sports hall

Studios

Indoor games

Karaoke

Toddler play area

AMENITIES TO RE-DISCOVER YOUR SOUL

Yoga zone

Cabana shade

Water feature

Hammock garden

Open lawn


Library

Meditation zone

Landscaped gardens

Walking paths

Zen garden







## RESORT-LIFE BLISS AWAITS

Resort-style pool
Beach-volleyball
Swimming pool
Jacuzzi

Water Polo
Barbecue area
Pool deck with day beds
Outdoor jungle gym

Lazy river

Beach Edge

Outdoor showers

Aquatic aerobics

Toddler splash pad
Kid's pool
Giant Chess
Business center

F&B STREET

Restaurants
Retail stores
Open plaza









#### **KITCHEN**

White goods include oven, gas hob, hood, and dish washer by Bosch or of equivalent brand.

Matt emulsion paint on walls with premium tiling between base and wall cabinets.

High quality reconstituted stone or equivalent provided for counter-tops in vanity and kitchen.

Refrigerator by Bosch or equivalent brand

Kitchen cabinet of laminate/melamine or equivalent.

# THE APARTMENTS


Each tower to have a dedicated lobby with multiple lifts

Fully fitted kitchen with white goods

Master bedroom with ensuite bathroom and inbuilt wardrobe.

Matt emulsion paint on walls

All units are inclusive of a balcony as a standard offering.







#### BATHROOMS AND POWDER ROOM

WC and wash-basin are provided by Duravit or equivalent brands.

CP fittings by Huayi or equivalent brands

Floor and wall finishing with high quality porcelain tiles and matt emulsion acrylic paint

Vanity and wardrobe with fixture and fittings of laminate/ melamine or equivalent

#### MEP FEATURES

District Cooling and FCU provided

Home Automation provisions for lighting and temperature control.

### EMBRACE ECO-FRIENDLY LIVING

#### **SUSTAINABILITY FEATURES**

Double-glazed façade – floor-to-ceiling glass curtain wall with superior heat and sound insulation.

EV charging stations

Energy efficient HVAC system and condensate water recycled for irrigation.

District cooling system to reduce power consumption and carbon footprint.

Sustainable materials used throughout for a healthy living environment

